# Artemide

# PRODUCT DATA SHEET

## Altrove 600 Suspension - Direct/indirect Emission

## MYWHITELIGHT



#### DESIGN BY:

Carlotta de Bevilacqua 2010

#### MATERIALS:

Altrove 600 Suspension -Direct/indirect Emission

Methacrylate, aluminium

Design, My White Light

1540010A

Chrome

Indoor

Diffused

cm 60

cm 60 cm 8

cm 200 N.D. 850 °

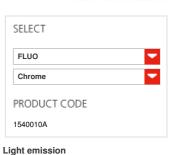
FLUO 2

TC-LEL(G11) 55W 2G11 FSDH 4800lm 85 3000K 12000h

Methacrylate, aluminium

## DESCRIPTION:

A range extension of the Altrove series, compared to which it has more modest dimensions (60 cm per side). Mirror stainless steel perimeter structure; matt finish Prismoptic lateral diffusers; engraved transparent methacrylate front diffuser; transparent PETG upper diffuser.





Dimmable

#### TECHNICAL DATA SHEET

#### FEATURES

Product name:

Article Code: Colour: Material: Series: Environment:

#### OPTICS

Emission:

#### DIMENSIONS

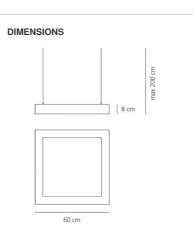
Length:
Width:
Height:
Max Height from ceiling:
Impact Resistance:
Glow Wire Test:

#### LAMPS INCLUDED

Category:
Number:
Lbs:
Watt:
Socket:
Туре:
Luminous Flux (Im):
Colour Rendering:
Colour temperature (K):
Duration (h):

#### LUMINAIR

Power Supply: Watt: Voltage: Luminous Flux (Im): CCT: Dimmable Electronic Integrated 110W 220V-240V 9600Im 3000K

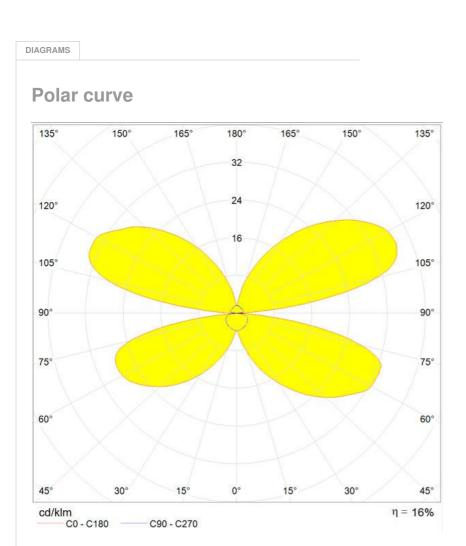




ACCESSORIES

NO IMAGE AVAILABLE

ALTROVE 600 KIT SOSP/ALIM.DIMM 1541010A



Cartesian diagram

